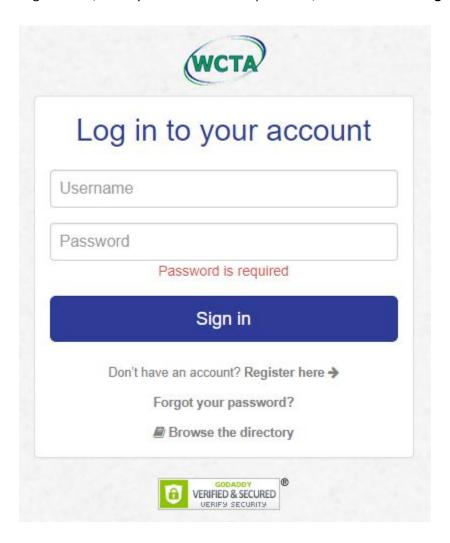
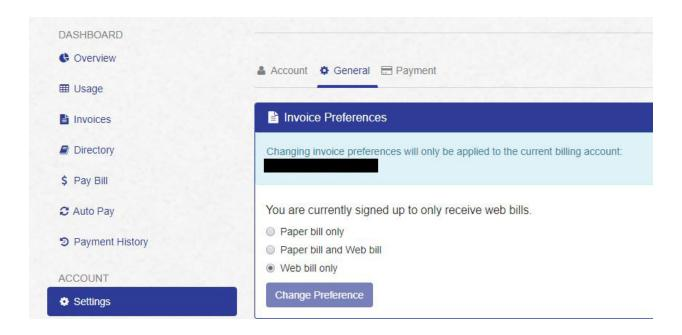
eStatement Documentation

Set Your Invoice Preference (Go Paperless)

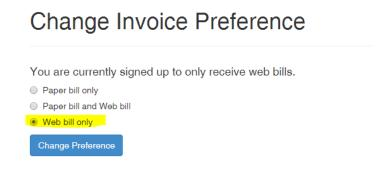
- 1. From the WCTA home page (<u>www.wctatel.net</u>) click on the **BillPay** link located on the left side of the screen.
- 2. From the Login screen, enter your username and password, and then click on Sign In.



3. Once logged in, select **Settings** from the left menu bar, then select **General** once you're in **Settings**.



4. From the **General** screen select **Web bill only** to go paperless.



Thank you for going paperless!